


COUNTY LEVEL ENROLLMENT AND MARKET SHARE PROVIDING IMPORTANT LOCAL MARKET INSIGHTS.

SIMPLIFYING ANALYSIS OF HEALTH INSURANCE BUSINESS









- **County Health Coverage delivers** competitive intelligence - enrollment and market share - at local market levels
- Enrollment basis is state-level, statutory financial statements from the National Association of Insurance Commissioners (NAIC) and the California Department of Managed Health Care (CA DMHC)
- **Enrollment estimates based on sound** logic and in-depth market analysis
- Subscribers also have access to contributory datasets including demographics and labor market statistics

eligible

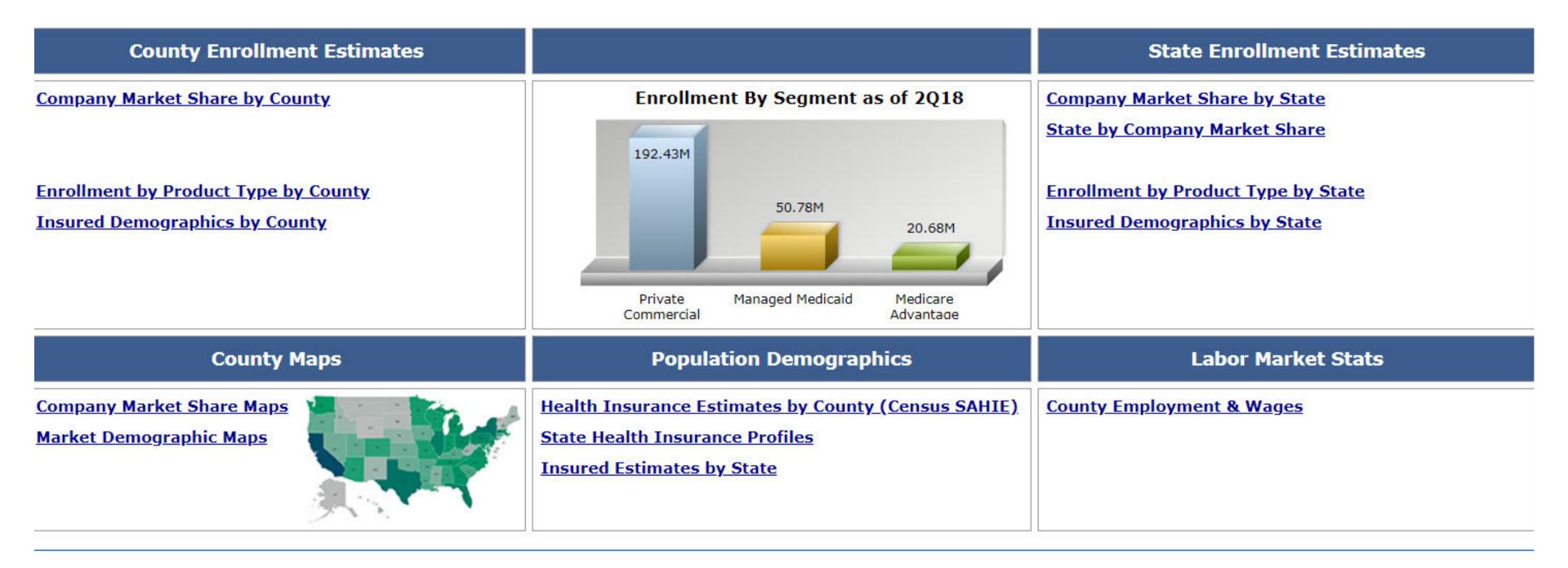
Area



- User-friendly web table design with easy-to-navigate tables and download to Excel
- Interactive heat maps that provide both national and state/county views of membership density, population, insured/uninsured and dual
- **Company Market Share by Metro**



County-level Enrollment Estimates & Market Share




Copyright © 2005-2018 Mark Farrah Associates. All rights reserved. | <u>Terms and Conditions of Use</u> All material on this Web site is protected by copyright law. Unauthorized use is prohibited.





Query-driven Tables with Easy Download to Excel

Company Market Share - As of June 30, 2018 County View | State View | Metro Area View



Drag a column header and drop it here to group by that column. When sorting: first click = descending, 2nd click= ascending, 3rd click= no sorting. Mana Private Risk Period State County FIPS Total Private Private Share Private ASO Company Medi T Anchorage 2Q18 AK OTHER AK TPAS 02020 73,246 19.15 % 0 73,246 Municipality Anchorage PREMERA BLUE 58,327 2Q18 AK 02020 15.25 % 42,627 15,700 Municipality CROSS GRP Matanuska-Susitna AK OTHER AK TPAS 02170 6.31 % 2Q18 24,136 0 24,136 Borough Fairbanks North Star 2Q18 AK OTHER AK TPAS 23,538 6.16 % 0 23,538 02090 Borough Anchorage AK AETNA GRP 02020 23,429 6.13 % 3,086 20,343 2Q18 Municipality Matanuska-Susitna PREMERA BLUE 02170 2Q18 AK 19,220 5.03 % 14,047 5,173 Borough CROSS GRP Fairbanks North Star PREMERA BLUE 02090 4.90 % 13,699 5,045 2Q18 AK 18,744 Borough CROSS GRP



? About this Data

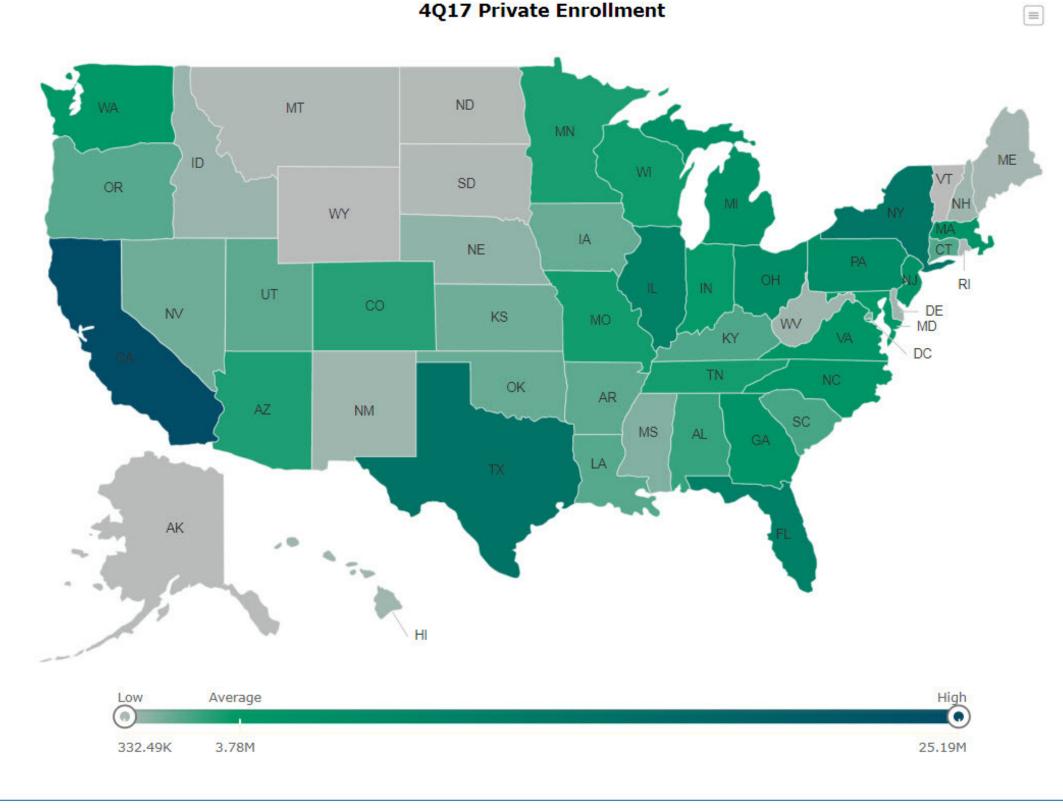



ged caid	Medicaid Share	Medicare Advantage	Medicare Advantage Share	PDP	PDP Share
			**)		
0	0.00 %	0	0.00 %	o	0.00 %
0	0.00 %	0	0.00 %	0	0.00 %
0	0.00 %	0	0.00 %	0	0.00 %
0	0.00 %	0	0.00 %	0	0.00 %
0	0.00 %	304	36.80 %	928	2.49 %
0	0.00 %	0	0.00 %	0	0.00 %
0	0.00 %	0	0.00 %	0	0.00 %



Interactive Heat Maps

4Q17 Private Enrollment





State Enrollment

	I 🕎		
State	Enrollment		
AK	376,020 🔺		
AL	2,793,337		
AR	2,066,234		
AZ	3,223,433		
CA	25,186,643		
со	3,071,681		
СТ	2,205,142		
DC	1,619,716		
DE	824,007		
FL	10,757,207		
GA	5,435,908		
HI	835,637		
IA	1,881,142		
ID	919,697		
IL	10,161,559		
IN	3,702,568		
KS	1,714,366		
КY	2,331,002		
LA	2,201,858		
MA	5,509,441		
MD	4,035,277		
ME	716,603		
	192,714,112		

Copyright © 2005-2018 Mark Farrah Associates. All rights reserved. | Terms and Conditions of Use

All material on this Web site is protected by copyright law. Unauthorized use is prohibited.





SUBSCRIPTION TERMS AND OPTIONS: 1 year from start date * Updated quarterly Single State (5 user seats) * Selective States (5 user seats) * 50 States (5 user seats)

CALL FOR PRICING

Mark Farrah Associates (MFA) provides market analysis support for the majority of companies competing for health insurance business today. Our database products include the Health Coverage PortalTM, Health Plans USATM, Medicare Business OnlineTM, and Medicare Benefits AnalyzerTM. Call 724-338-4100 to Schedule an Online Demo Today

© Mark Farrah Associates. All Rights Reserved. All material on this web site is protected by copyright law. Unauthorized use is prohibited

